Print out and glue together to make double-sided cards!



PARKING LOT

New parking lot must be situated **next to buildings.**

If the Investor builds a new parking lot, this card does not need to be used!






WHITE CARD

WHITE CARD

You can use it for new ideas or changing / developing existing ones.




FACTORY

Profitable only if **both buildings are built!**

Do not need to be next to each other.

Requires solving the parking problem.



FACTORY

Profitable only if **both buildings are built!**

Do not need to be next to each other.

Requires solving the parking problem.




FACTORY PARKING LOT

The new parking lot built by the factory must be

adjacent to at least one factory!






SOCIAL HOUSE

Must be next to or near the other town centre buildings (purple background)!





NATURE RESERVE


Turn the urban forest

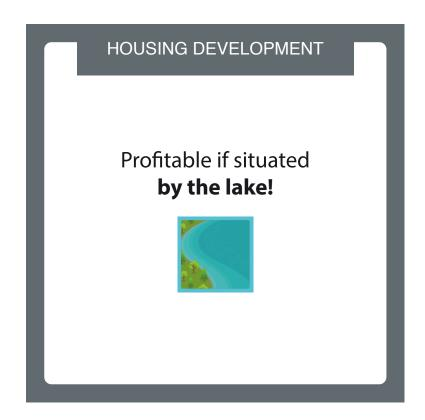



near **the lake**



into a nature reserve.







OUTDOOR GYM, PLAYGROUND

If built, must be next to or near the housing development!



